CE304C-208/B

×

FEATURES

Four elements, seven zones accommodate different pan sizes

High-frequency pulsation technology for superior performance and control

True simmer setting for soups, sauces and more

Super-low Melt setting for fine chocolate and other delicate foods

Rigorously tested in our U.S. manufacturing facilities for decades of use

Exceptional 24/7 support from our Customer Care team in Madison

Illuminated touch controls

Hot surface indicator lights when temperature exceeds 150°F

Temperature limiter ensures that safe operating temps are never exceeded

Universal "off" turns all elements off

Control panel lock for safety

Automatic timer up to 99 minutes

Ceran ceramic glass resists scratching, staining, impact and heat

Can be mounted flush with countertop

Trimless design matches Wolf contemporary products



NOLF

TOP CONFIGURATION



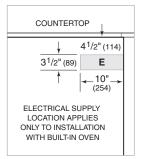
COOKTOP SPECIFICATIONS

- 1-10¹/2" Triple Element (1050/1950/2700W)
- 2-5¹/2" Single Elements (1200W)
- 1-6¹/₂" Single Element With Oval (2400W)

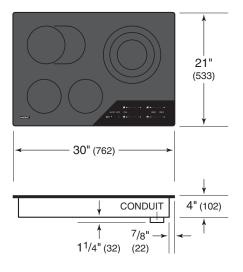
PRODUCT SPECIFICATIONS

Model	CE304C-208/B
Dimensions	30"W x 4"H x 21"D
Weight	45 lb
Electrical Supply	3-wire, 208 VAC, 60 Hz
Electrical Service	40 amp dedicated circuit
Conduit Length	4 feet

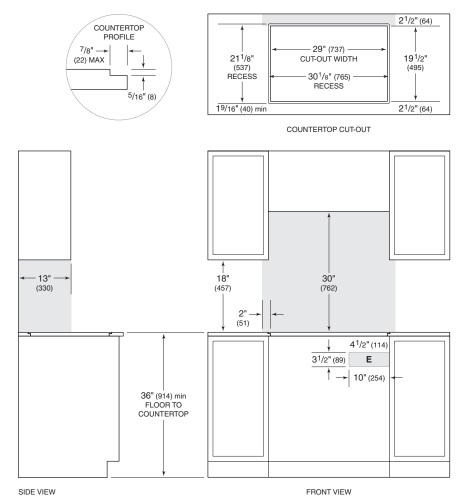
ELECTRICAL



DIMENSIONS



FLUSH INSTALLATION



NOTE: Shaded area above countertop indicates minimum clearance to combustible surfaces, combustible materials cannot be located within this area.

Electrical supply location only applies to installations with built-in oven. Outside corner radius $7/16^{\prime\prime}$ (11).