# MOLF

#### CG365T/S



### **FEATURES**

Maintain control with dual-stacked burners that go from 18,000 Btu down to a mere breath of flame

Simmer and melt sauces, soups, and marinades easily with the lower tier of the dual-stacked burner

Makes an attractive statement even when installed alone

Reignites flame automatically with spark ignition system

Cleanup is a snap as sealed, seamless burner pans contain sloshes and spills

Move pots and pans effortlessly across the continuous cast-iron grates

### **ACCESSORIES**

2-Burner Wok Grate

36" Professional Grate Set

High altitude conversion kits available

Accessories available through an authorized dealer. For local dealer information, visit <u>subzero-wolf.com/locator</u>.



### **COOKTOP SPECIFICATIONS**

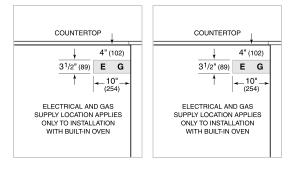
- 3 9,200 Btu Burner
- 1 12,000 Btu Burner
- 1 18,000 Btu Burner



### **PRODUCT SPECIFICATIONS**

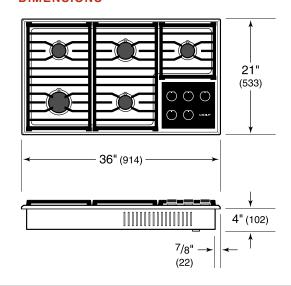
Model	CG365T/S
Dimensions	36"W x 4"H x 21"D
Weight	67 lbs
Electrical Supply	120 VAC, 60 Hz
Electrical Service	15 amp dedicated circuit
Gas Supply	3/4" ID line
Gas Inlet	1/2" NPT female

## ELECTRICAL GAS

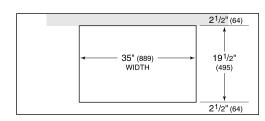


**NOTE:** Dimensions in parenthesis are in millimeters unless otherwise specified

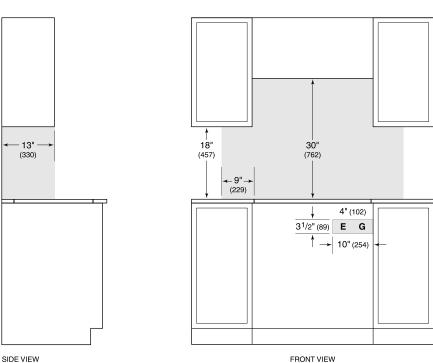
#### **DIMENSIONS**



### STANDARD INSTALLATION



COUNTERTOP CUT-OUT



NOTE: Shaded area above countertop indicates minimum clearance to combustible surfaces, combustible materials cannot be located within this area.

Electrical and gas supply location only applies to installations with built-in oven.